cap karting CIRCUIT DE MER

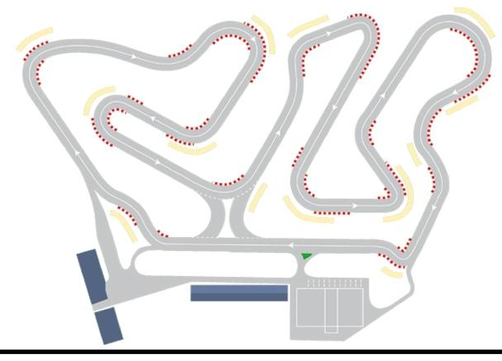

ANIM'AF 3 ROTAX J — Récapitulatif

Essais A — 10/03/2018 - 13:21

Clt	Kart	Pilote	Meilleur Tour	Ecart	Tours	km/h	Stands
1	63	CHRISTOPHE LEGERON	1:15.505		12	71,51	
2	65	GABRIEL HIRSCH	1:16.889	1.384	7	70,23	
3	53	LAURENT LE GALL	1:16.902	1.397	12	70,21	
4	56	CYRILLE LELLOUCHE	1:16.913	1.408	12	70,20	
5	60	JEAN PHILIPPE PETER	1:17.128	1.623	3	70,01	
6	51	LUDOVIC SOURIOU	1:17.334	1.829	11	69,82	
7	52	CELINE BOIVERT	1:17.545	2.040	12	69,63	
8	67	THOMAS DELIN	1:20.050	4.545	5	67,45	
9	61	LUC BARNOUIN	1:21.586	6.081	11	66,18	
10	62	FRANCK BELLIER	1:22.265	6.760	1	65,64	
11		AURELIEN CAPRON	1:25.511	10.006	1	63,14	
12	54	NICOLAS HONECKER	2:44.364	1:28.859	2	32,85	
13	59	ERIC AMENGUAL	3:39.284	2:23.779	2	24,62	

Historique des temps

Kart	Pilote	1	2	3	4	5	6	7	8	9	10	Moy.
63	CHRISTOPHE LEGEI	1:18.024	1:16.974	1:16.552	1:15.505	1:16.438	1:18.699	1:16.072	1:15.894	1:16.583	1:15.917	1:16.552
		1:15.776	1:16.192									
65	GABRIEL HIRSCH	2:41.041	5:41.789	1:19.734	1:18.856	1:16.971	1:16.889	1:16.920				2:07.457
53	LAURENT LE GALL	1:19.472	1:19.309	1:17.504	1:16.902	1:18.856	1:17.842	1:17.329	1:17.213	1:17.660	1:18.117	1:17.926
		1:17.524	1:17.395									
56	CYRILLE LELLOUCH	1:21.418	1:18.556	1:18.972	1:18.904	1:18.133	1:18.038	1:17.544	1:16.913	1:18.972	1:19.109	1:18.564
		1:18.820	1:17.391									
60	JEAN PHILIPPE PETI	1:21.091	1:17.666	1:17.128								1:18.628
51	LUDOVIC SOURIOU	1:20.258	1:19.254	1:19.629	1:21.266	1:20.088	1:18.108	1:17.334	1:18.242	1:18.357	1:18.006	1:22.248
		1:54.186										
52	CELINE BOIVERT	1:25.202	1:23.233	1:20.671	1:20.032	1:19.138	1:19.027	1:17.545	1:18.072	1:18.371	1:18.064	1:19.772
		1:18.871	1:19.049									
67	THOMAS DELIN	3:17.084	6:59.308	1:27.339	1:21.167	1:20.050						2:52.989
61	LUC BARNOUIN	1:35.858	1:32.164	1:24.836	1:24.282	1:22.829	1:23.002	1:23.121	1:22.675	1:22.063	1:21.586	1:24.983
		1:22.403										
62	FRANCK BELLIER	1:22.265										1:22.265
	AURELIEN CAPRON	1:25.511										1:25.511
54	NICOLAS HONECKE	2:44.364	10:26.967									6:35.665
59	ERIC AMENGUAL	3:39.284	4:25.828									4:02.556

Essais B — 10/03/2018 - 14:05

Clt	Kart	Pilote	Meilleur Tour	Ecart	Tours	km/h	Stands
1	62	PATRICK LETERRIER	1:16.057		10	70,99	
2	57	GILLES TREMOUILLES	1:16.598	0.541	11	70,49	
3	64	CHRISTOPHER LEFEVRE	1:16.789	0.732	1	70,32	
4	55	GUILLAUME PETER	1:16.855	0.798	7	70,26	
5	50	ERIC SAUVAGE	1:16.908	0.851	11	70,21	
6	63	CECILIA ASQUINI	1:17.044	0.987	11	70,08	
7	58	ARNAUD DELIN	1:17.311	1.254	11	69,84	
8	52	MICHEL NINOT	1:17.531	1.474	11	69,64	
9	61	CHRISTOPHE GAILLARD	1:17.565	1.508	11	69,61	

www.capkarting.com 02 54 81 39 02

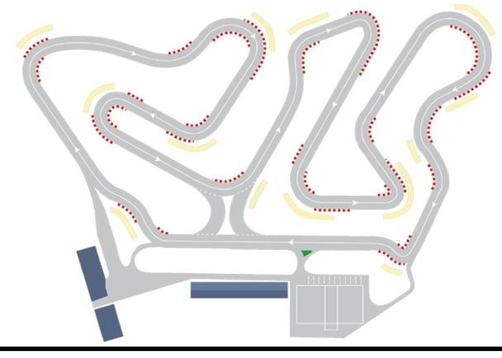

ANIM'AF 3 ROTAX J — Récapitulatif

Clt	Kart	Pilote	Meilleur Tour	Ecart	Tours	km/h	Stands
10	56	**CHRISTOPHE GABET**	**1:17.930**	1.873	11	69,29	
11	54	**PHILIPPE ZBIK**	**1:18.377**	2.320	10	68,89	
12	53	**THOMAS PIWOWARCZYK**	**1:19.285**	3.228	11	68,10	
13	51	**TOM M**	**1:20.791**	4.734	4	66,83	
14	60	**FRED BASNEVILLE**	**1:21.834**	5.777	6	65,98	

Historique des temps

Kart	Pilote	1	2	3	4	5	6	7	8	9	10	Moy.
62	**PATRICK LETERRIEI**	1:36.035	1:17.341	1:16.826	1:16.595	1:16.296	1:16.300	**1:16.057**	1:16.517	1:16.503	1:16.726	1:18.519
57	**GILLES TREMOUILL**	1:20.575	1:18.069	1:17.108	1:17.540	1:17.464	1:17.487	1:17.462	1:16.961	1:16.811	**1:16.598**	1:17.544
		1:16.915										
64	**CHRISTOPHER LEFE**	**1:16.789**										1:16.789
55	**GUILLAUME PETER**	1:18.783	1:18.097	1:17.399	1:17.264	1:16.962	1:17.698	**1:16.855**				1:17.579
50	**ERIC SAUVAGE**	1:31.493	1:18.531	1:18.311	1:17.111	1:17.640	1:17.972	**1:16.908**	1:17.024	1:17.130	1:17.410	1:18.814
		1:17.430										
63	**CECILIA ASQUINI**	1:22.534	1:18.305	1:18.172	1:17.736	1:17.213	1:17.359	1:17.718	**1:17.044**	1:17.953	1:39.665	1:20.231
		1:18.851										
58	**ARNAUD DELIN**	1:18.355	1:18.552	1:18.818	1:17.342	1:17.753	1:17.344	1:17.949	1:17.633	**1:17.311**	1:17.649	1:17.860
		1:17.759										
52	**MICHEL NINOT**	1:21.596	1:19.685	1:19.581	1:17.597	1:19.408	1:18.137	1:17.745	1:18.058	1:18.011	**1:17.531**	1:18.650
		1:17.807										
61	**CHRISTOPHE GAILL**	1:51.355	1:19.658	1:18.737	1:18.441	**1:17.565**	1:17.787	1:17.878	1:17.992	1:18.388	1:18.250	1:21.310
		1:18.361										
56	**CHRISTOPHE GABE**	1:22.646	1:21.141	1:18.922	1:18.175	1:18.597	1:19.187	1:19.878	1:18.955	1:19.371	**1:17.930**	1:19.383
		1:18.421										
54	**PHILIPPE ZBIK**	1:23.243	1:20.003	1:20.900	1:19.494	1:20.019	1:19.721	1:19.169	1:18.709	**1:18.377**	1:18.404	1:19.803
53	**THOMAS PIWOWAR**	1:29.543	1:24.676	1:23.172	1:21.407	1:21.341	1:19.674	**1:19.285**	1:19.837	1:20.050	1:23.723	1:22.023
		1:19.550										
51	**TOM M**	1:23.995	1:21.052	**1:20.791**	1:21.539							1:21.844
60	**FRED BASNEVILLE**	6:07.610	1:25.897	1:23.245	1:22.707	**1:21.834**	1:26.163					2:11.242

Essais C — 10/03/2018 - 14:29

Clt	Kart	Pilote	Meilleur Tour	Ecart	Tours	km/h	Stands
1	54	**NICOLAS ROYANT**	**1:16.583**		8	70,51	
2	56	**DOMINIQUE MENARD**	**1:16.869**	0.286	9	70,24	
3	55	**MATHIAS SONNET**	**1:17.121**	0.538	8	70,01	
4	62	**GEORGES BOIVERT**	**1:17.191**	0.608	8	69,95	
5	51	**ERIC JAUSSAUD**	**1:17.310**	0.727	9	69,84	
6	61	**NICOLAS DELIN**	**1:17.366**	0.783	8	69,79	
7	63	**THIERRY GAUTHIER**	**1:17.524**	0.941	8	69,65	
8	57	**HERVE GONSARD**	**1:18.081**	1.498	8	69,15	
9	67	**CHRISTIAN FORGNONE**	**1:18.359**	1.776	8	68,91	
10	66	**JUAN MARCO D'CHINON**	**1:19.020**	2.437	6	68,33	
11	58	**JULIEN BARBIER**	**1:19.333**	2.750	8	68,06	
12	52	**BENJAMIN PETIT**	**1:20.140**	3.557	7	67,38	
13	50	**THOMAS GOULEY**	**1:20.150**	3.567	7	67,37	
14	64	**MATTHIEU BAUDOUIN**	**1:20.580**	3.997	7	67,01	

Historique des temps

www.capkarting.com 02 54 81 39 02

cap karting CIRCUIT DE MER

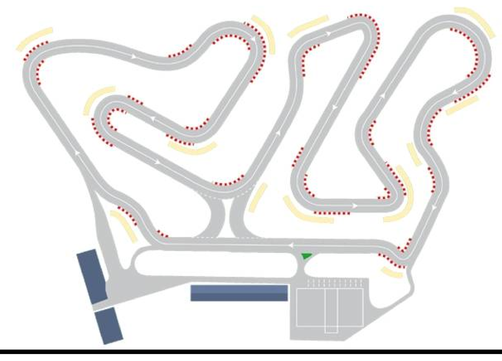

ANIM'AF 3 ROTAX J — Récapitulatif

Kart	Pilote	1	2	3	4	5	6	7	8	9	10	Moy.
54	NICOLAS ROYANT	1:18.888	1:17.829	1:17.072	1:16.988	1:16.583	1:16.605	1:16.842	1:17.472			1:17.284
56	DOMINIQUE MENAR	1:18.441	1:18.697	1:18.380	1:16.869	1:17.026	1:17.271	1:17.276	1:17.191	1:17.051		1:17.578
55	MATHIAS SONNET	1:17.760	1:17.186	1:17.121	1:17.499	1:17.462	1:17.637	1:17.126	1:17.347			1:17.392
62	GEORGES BOIVERT	1:18.307	1:18.369	1:17.458	1:17.521	1:17.191	1:17.662	1:18.262	1:17.437			1:17.775
51	ERIC JAUSSAUD	1:18.833	1:17.716	1:17.456	1:17.542	1:17.310	1:17.576	1:17.357	1:18.195	1:17.355		1:17.704
61	NICOLAS DELIN	1:22.061	1:20.769	1:19.171	1:17.655	1:19.199	1:17.869	1:17.366	1:17.648			1:18.967
63	THIERRY GAUTHIER	1:21.632	1:20.149	1:18.607	1:18.764	1:18.454	1:18.104	1:18.758	1:17.524			1:18.999
57	HERVE GONSARD	1:54.237	1:37.547	1:19.308	1:18.153	1:19.164	1:18.173	1:18.081	1:18.545			1:25.401
67	CHRISTIAN FORGNC	1:20.858	1:19.310	1:18.831	1:18.706	1:18.359	1:19.200	1:19.090	1:18.929			1:19.160
66	JUAN MARCO D'CHII	1:22.029	1:19.049	1:19.591	1:19.020	3:56.861	1:20.063					1:46.102
58	JULIEN BARBIER	1:20.903	1:22.255	1:19.333	1:20.503	1:21.592	1:20.529	1:20.777	1:19.376			1:20.658
52	BENJAMIN PETIT	1:23.428	1:20.495	1:20.317	1:20.140	1:20.172	1:38.483	1:34.147				1:25.311
50	THOMAS GOULEY	1:39.562	1:24.990	1:20.511	1:20.493	1:49.527	1:20.295	1:20.150				1:27.932
64	MATTHIEU BAUDOU	1:21.418	1:21.133	1:20.917	1:20.754	1:20.580	1:23.950	1:25.069				1:21.974

ESSAI D — 10/03/2018 - 14:49

Clt	Kart	Pilote	Meilleur Tour	Ecart	Tours	km/h	Stands
1	54	JEAN PHILIPPE PETER	1:15.486		9	71,53	
2	56	THOMAS DELIN	1:16.674	1.188	9	70,42	
3	66	FRANCK BELLIER	1:17.259	1.773	9	69,89	
4	64	JUAN MARCO D'CHINON	1:17.554	2.068	7	69,62	
5	67	NICOLAS HONECKER	1:18.111	2.625	7	69,13	
6	50	TOM M	1:18.400	2.914	8	68,87	
7	58	ERIC AMENGUAL	1:18.575	3.089	9	68,72	
8	55	LUC BARNOUIN	1:18.793	3.307	8	68,53	
9	52	FRED BASNEVILLE	1:19.059	3.573	7	68,30	
10	51	ELODIE LETELLIER	1:19.135	3.649	8	68,23	
11	63	AURELIEN CAPRON	1:19.146	3.660	8	68,22	

Historique des temps

Kart	Pilote	1	2	3	4	5	6	7	8	9	10	Moy.
54	JEAN PHILIPPE PET	1:16.071	1:16.256	1:16.562	1:15.938	1:15.486	1:15.915	1:17.351	1:15.681	1:15.727		1:16.109
56	THOMAS DELIN	1:18.721	1:18.081	1:18.275	1:17.600	1:17.417	1:18.357	1:17.507	1:16.674	1:18.043		1:17.852
66	FRANCK BELLIER	1:18.963	1:18.441	1:17.630	1:17.442	1:17.443	1:17.259	1:17.716	1:19.884	1:18.402		1:18.131
64	JUAN MARCO D'CHII	1:18.253	1:17.554	1:18.731	1:17.917	1:19.099	1:18.487	1:18.857				1:18.414
67	NICOLAS HONECKE	3:19.205	1:19.160	1:18.484	1:18.688	1:18.647	1:18.210	1:18.111				1:35.786
50	TOM M	1:19.500	1:20.105	1:19.224	1:18.867	1:18.664	1:18.400	1:18.644	1:18.758			1:19.020
58	ERIC AMENGUAL	1:21.044	1:19.497	1:18.850	1:18.850	1:18.937	1:19.342	1:18.575	1:18.689	1:18.944		1:19.192
55	LUC BARNOUIN	1:21.512	1:21.480	1:21.312	1:21.198	1:19.794	1:18.793	1:23.250	1:21.402			1:21.092
52	FRED BASNEVILLE	1:19.632	1:19.152	1:19.188	1:19.933	1:19.407	1:20.510	1:19.059				1:19.554
51	ELODIE LETELLIER	1:27.642	1:21.226	1:20.024	1:19.136	1:19.874	1:19.775	1:19.135	1:19.400			1:20.776
63	AURELIEN CAPRON	1:23.842	1:22.419	1:20.702	1:20.269	1:21.176	1:19.804	1:19.512	1:19.146			1:20.858

CUMUL CHRONOS

Clt	Pilote	Essais A	Essais B	Essais C	Ecart	Tours	km/h
1	CHRISTOPHE LEGERON	1:15.505				12	71,51
2	PATRICK LETERRIER		1:16.057		0.552	10	70,99
3	NICOLAS ROYANT			1:16.583	1.078	8	70,51

www.capkarting.com 02 54 81 39 02

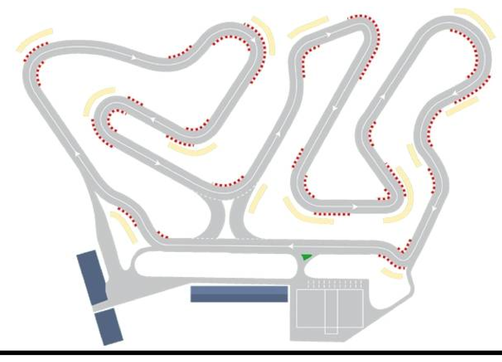

ANIM'AF 3 ROTAX J — Récapitulatif

Clt	Pilote	Essais A	Essais B	Essais C	Ecart	Tours	km/h
4	GILLES TREMOUILLES		1:16.598		1.093	11	70,49
5	CHRISTOPHER LEFEVRE		1:16.789		1.284	1	70,32
6	GUILLAUME PETER		1:16.855		1.350	7	70,26
7	DOMINIQUE MENARD			1:16.869	1.364	9	70,24
8	GABRIEL HIRSCH	1:16.889			1.384	7	70,23
9	LAURENT LE GALL	1:16.902			1.397	12	70,21
10	ERIC SAUVAGE		1:16.908		1.403	11	70,21
11	CYRILLE LELLOUCHE	1:16.913			1.408	12	70,20
12	CECILIA ASQUINI		1:17.044		1.539	11	70,08
13	MATHIAS SONNET			1:17.121	1.616	8	70,01
14	JEAN PHILIPPE PETER	1:17.128			1.623	3	70,01
15	GEORGES BOIVERT			1:17.191	1.686	8	69,95
16	ERIC JAUSSAUD			1:17.310	1.805	9	69,84
17	ARNAUD DELIN		1:17.311		1.806	11	69,84
18	LUDOVIC SOURIOU	1:17.334			1.829	11	69,82
19	NICOLAS DELIN			1:17.366	1.861	8	69,79
20	THIERRY GAUTHIER			1:17.524	2.019	8	69,65
21	MICHEL NINOT		1:17.531		2.026	11	69,64
22	CELINE BOIVERT	1:17.545			2.040	12	69,63
23	CHRISTOPHE GAILLARD		1:17.565		2.060	11	69,61
24	CHRISTOPHE GABET		1:17.930		2.425	11	69,29
25	HERVE GONSARD			1:18.081	2.576	8	69,15
26	CHRISTIAN FORGNONE			1:18.359	2.854	8	68,91
27	PHILIPPE ZBIK		1:18.377		2.872	10	68,89
28	JUAN MARCO D'CHINON			1:19.020	3.515	6	68,33
29	THOMAS PIWOWARCZYK		1:19.285		3.780	11	68,10
30	JULIEN BARBIER			1:19.333	3.828	8	68,06
31	THOMAS DELIN	1:20.050			4.545	5	67,45
32	BENJAMIN PETIT			1:20.140	4.635	7	67,38
33	THOMAS GOULEY			1:20.150	4.645	7	67,37
34	MATTHIEU BAUDOUIN			1:20.580	5.075	7	67,01
35	TOM M		1:20.791		5.286	4	66,83
36	LUC BARNOUIN	1:21.586			6.081	11	66,18
37	FRED BASNEVILLE		1:21.834		6.329	6	65,98
38	FRANCK BELLIER	1:22.265			6.760	1	65,64
39	AURELIEN CAPRON	1:25.511			10.006	1	63,14
40	NICOLAS HONECKER	2:44.364			1:28.859	2	32,85
41	ERIC AMENGUAL	3:39.284			2:23.779	2	24,62

COURSE 1 A — 10/03/2018 - 15:26

Clt	Kart	Pilote	Tours	Ecart	Interv.	km/h	Meilleur Tour	Stands
1	50	JEAN PHILIPPE PETER	11			70,63	1:15.892	
2	52	NICOLAS ROYANT	11	6.719	6.719	70,07	1:16.294	
3	53	PATRICK LETERRIER	11	9.529	2.810	69,84	1:16.388	
4	51	CHRISTOPHE LEGERON	11	9.711	0.182	69,82	1:16.487	
5	57	CHRISTOPHER LEFEVRE	11	9.997	0.286	69,80	1:16.351	
6	60	ERIC SAUVAGE	11	13.672	3.675	69,50	1:16.226	
7	56	GUILLAUME PETER	11	14.775	1.103	69,41	1:16.664	
8	58	GABRIEL HIRSCH	11	17.751	2.976	69,17	1:16.644	

www.capkarting.com
02 54 81 39 02

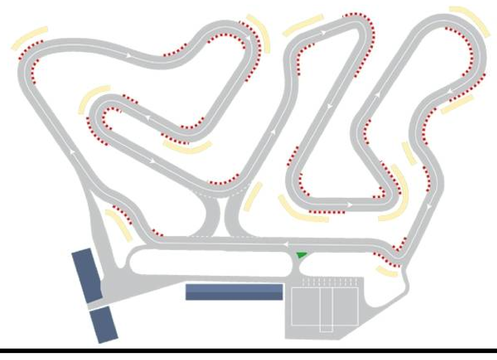

ANIM'AF 3 ROTAX J — Récapitulatif

Clt	Kart	Pilote	Tours	Ecart	Interv.	km/h	Meilleur Tour	Stands
9	55	GILLES TREMOUILLES	11	23.225	5.474	68,73	1:16.905	
10	63	CYRILLE LELLOUCHE	11	23.869	0.644	68,68	1:17.210	
11	54	THOMAS DELIN	11	26.706	2.837	68,46	1:17.829	
12	59	DOMINIQUE MENARD	11	31.273	4.567	68,10	1:17.662	
13	61	LAURENT LE GALL	10	1 Tour	1 Tour	69,86	1:16.707	
14	62	CECILIA ASQUINI	9	2 Tours	1 Tour	61,53	1:16.722	

Historique des temps

Kart	Pilote	1	2	3	4	5	6	7	8	9	10	Moy.
50	JEAN PHILIPPE PETI	1:17.480	1:15.892	1:16.189	1:16.394	1:16.307	1:16.374	1:16.225	1:16.333	1:16.386	1:16.847	1:16.449
		1:16.515										
52	NICOLAS ROYANT	1:19.293	1:16.993	1:16.665	1:17.530	1:16.294	1:16.861	1:16.459	1:16.312	1:16.589	1:16.808	1:17.010
		1:17.311										
53	PATRICK LETERRIEI	1:19.906	1:17.780	1:16.924	1:17.832	1:16.388	1:17.235	1:16.629	1:16.834	1:16.824	1:16.654	1:17.282
		1:17.105										
51	CHRISTOPHE LEGEI	1:19.501	1:17.002	1:16.487	1:18.512	1:17.202	1:17.781	1:16.821	1:16.571	1:16.906	1:16.705	1:17.323
		1:17.075										
57	CHRISTOPHER LEFE	1:19.461	1:17.634	1:16.684	1:17.884	1:16.420	1:17.353	1:17.422	1:16.351	1:16.626	1:16.512	1:17.215
		1:17.019										
60	ERIC SAUVAGE	1:19.595	1:16.226	1:16.905	1:17.539	1:16.354	1:17.287	1:18.596	1:17.355	1:17.338	1:17.250	1:17.392
		1:16.877										
56	GUILLAUME PETER	1:19.327	1:17.732	1:16.664	1:17.884	1:17.578	1:17.005	1:17.992	1:17.031	1:17.581	1:17.671	1:17.624
		1:17.406										
58	GABRIEL HIRSCH	1:20.753	1:17.981	1:17.458	1:16.967	1:17.427	1:17.151	1:18.135	1:16.644	1:17.912	1:17.893	1:17.827
		1:17.786										
55	GILLES TREMOUILLI	1:28.614	1:18.378	1:17.224	1:16.905	1:16.912	1:17.224	1:18.403	1:17.149	1:17.671	1:17.548	1:18.493
		1:17.397										
63	CYRILLE LELLOUCH	1:19.260	1:18.008	1:18.393	1:17.512	1:17.210	1:17.325	1:18.954	1:18.040	1:18.215	1:18.697	1:18.304
		1:19.740										
54	THOMAS DELIN	1:18.148	1:19.450	1:18.093	1:17.990	1:17.855	1:18.036	1:19.386	1:18.205	1:18.405	1:17.829	1:18.334
		1:18.286										
59	DOMINIQUE MENARI	1:21.802	1:19.294	1:20.066	1:19.540	1:18.517	1:18.264	1:17.966	1:18.159	1:17.662	1:19.568	1:19.109
		1:19.367										
61	LAURENT LE GALL	1:18.630	1:17.081	1:16.709	1:16.711	1:16.904	1:16.712	1:16.735	1:16.860	1:17.238	1:16.707	1:17.028
62	CECILIA ASQUINI	1:19.557	1:17.749	1:17.319	1:16.797	1:16.722	1:17.239	2:17.645	1:44.730	1:18.478		1:27.359

COURSE 1 B — 10/03/2018 - 16:00

Clt	Kart	Pilote	Tours	Ecart	Interv.	km/h	Meilleur Tour	Stands
1	52	MATHIAS SONNET	11			70,00	1:16.884	
2	54	FRANCK BELLIER	11	3.361	3.361	69,73	1:17.095	
3	56	ARNAUD DELIN	11	3.575	0.214	69,71	1:16.429	
4	50	GEORGES BOIVERT	11	11.255	7.680	69,09	1:17.330	
5	53	ERIC JAUSSAUD	11	12.302	1.047	69,00	1:17.559	
6	60	MICHEL NINOT	11	13.600	1.298	68,90	1:16.589	
7	58	NICOLAS DELIN	11	17.116	3.516	68,62	1:17.520	
8	61	CHRISTOPHE GAILLARD	11	19.992	2.876	68,39	1:17.610	
9	63	HERVE GONSARD	11	20.368	0.376	68,36	1:17.070	
10	57	THIERRY GAUTHIER	11	23.106	2.738	68,15	1:18.068	
11	64	CHRISTOPHE GABET	11	23.966	0.860	68,08	1:17.764	

www.capkarting.com
02 54 81 39 02

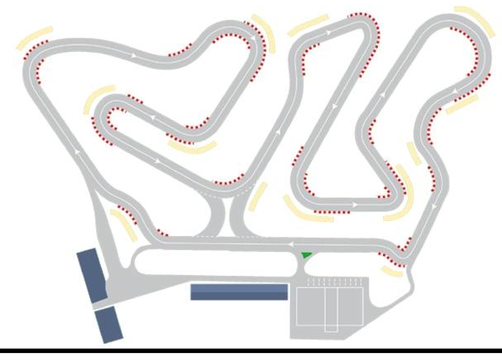

ANIM'AF 3 ROTAX J — Récapitulatif

Clt	Kart	Pilote	Tours	Ecart	Interv.	km/h	Meilleur Tour	Stands
12	62	**JUAN MARCO D'CHINON**	11	**25.613**	1.647	67,95	1:17.702	
13	55	**LUDOVIC SOURIOU**	5	**6 Tours**	6 Tours	68,71	1:17.660	
14	65	**CELINE BOIVERT**	3	**8 Tours**	2 Tours	36,19	1:21.306	

Historique des temps

Kart	Pilote	1	2	3	4	5	6	7	8	9	10	Moy.
52	**MATHIAS SONNET**	1:17.617	1:17.067	1:17.472	1:16.967	1:17.063	1:17.041	1:17.226	1:17.067	1:16.991	1:17.069	1:17.133
		1:16.884										
54	**FRANCK BELLIER**	1:18.160	1:17.114	1:17.203	1:17.341	1:17.361	1:17.734	1:17.158	1:17.573	**1:17.095**	1:17.128	1:17.379
		1:17.311										
56	**ARNAUD DELIN**	1:18.641	1:17.220	1:17.020	1:17.031	1:17.109	1:17.765	1:17.132	1:17.407	1:17.546	1:17.447	1:17.340
		1:16.429										
50	**GEORGES BOIVERT**	1:19.200	1:18.777	1:18.207	1:17.668	1:17.937	1:17.907	1:17.789	**1:17.330**	1:18.331	1:18.070	1:18.147
		1:18.408										
53	**ERIC JAUSSAUD**	1:19.267	1:18.015	1:18.878	1:17.999	**1:17.559**	1:18.017	1:17.960	1:17.943	1:17.881	1:17.713	1:18.168
		1:18.626										
60	**MICHEL NINOT**	1:19.439	1:18.588	1:18.026	1:17.793	1:17.996	**1:16.589**	1:17.386	1:18.710	1:17.465	1:17.778	1:18.127
		1:19.627										
58	**NICOLAS DELIN**	1:19.941	1:18.347	1:19.243	**1:17.520**	1:18.318	1:17.757	1:18.770	1:18.715	1:18.934	1:17.867	1:18.517
		1:18.282										
61	**CHRISTOPHE GAILL**	1:20.375	1:19.192	1:18.459	1:18.020	1:18.035	1:17.961	1:18.286	1:17.620	1:17.838	**1:17.610**	1:18.345
		1:18.406										
63	**HERVE GONSARD**	1:19.981	1:19.791	1:17.631	1:17.943	1:18.058	1:17.795	1:18.746	1:17.934	1:18.710	1:17.566	1:18.293
		1:17.070										
57	**THIERRY GAUTHIER**	1:21.359	1:18.802	1:18.462	1:18.123	1:18.358	1:21.580	**1:18.068**	1:18.108	1:19.465	1:18.283	1:19.001
		1:18.410										
64	**CHRISTOPHE GABE**	1:19.765	1:20.789	1:18.819	1:17.868	**1:17.764**	1:18.149	1:17.824	1:18.419	1:18.849	1:18.185	1:18.672
		1:18.969										
62	**JUAN MARCO D'CHII**	1:19.260	1:18.430	1:18.795	**1:17.702**	1:19.125	1:22.923	1:18.399	1:17.752	1:20.240	1:17.817	1:19.174
		1:20.475										
55	**LUDOVIC SOURIOU**	1:18.503	1:18.229	1:18.388	1:18.353	**1:17.660**						1:18.226
65	**CELINE BOIVERT**	**1:21.306**	2:45.242	3:14.814								2:27.120

COURSE 1 C — 10/03/2018 - 16:37

Clt	Kart	Pilote	Tours	Ecart	Interv.	km/h	Meilleur Tour	Stands
1	50	**NICOLAS HONECKER**	11			69,48	1:17.096	
2	52	**CHRISTIAN FORGNONE**	11	**1.968**	1.968	69,32	1:17.174	
3	54	**TOM M**	11	**10.030**	8.062	68,68	1:17.627	
4	55	**ERIC AMENGUAL**	11	**26.575**	16.545	67,39	1:18.912	
5	61	**JULIEN BARBIER**	11	**27.546**	0.971	67,31	1:17.891	
6	63	**THOMAS GOULEY**	11	**28.233**	0.687	67,26	1:17.726	
7	64	**MATTHIEU BAUDOUIN**	11	**34.856**	6.623	66,76	1:17.492	
8	60	**THOMAS PIWOWARCZYK**	11	**35.070**	0.214	66,74	1:17.302	
9	53	**PHILIPPE ZBIK**	11	**37.626**	2.556	66,55	1:18.843	
10	58	**ELODIE LETELLIER**	11	**38.194**	0.568	66,51	1:18.537	
11	57	**FRED BASNEVILLE**	11	**46.372**	8.178	65,91	1:18.987	
12	56	**LUC BARNOUIN**	11	**47.350**	0.978	65,83	1:19.219	
13	66	**AURELIEN CAPRON**	11	**1:10.352**	23.002	64,20	1:19.396	
14	62	**BENJAMIN PETIT**	11	**1:11.130**	0.778	64,14	1:17.097	

www.capkarting.com 02 54 81 39 02

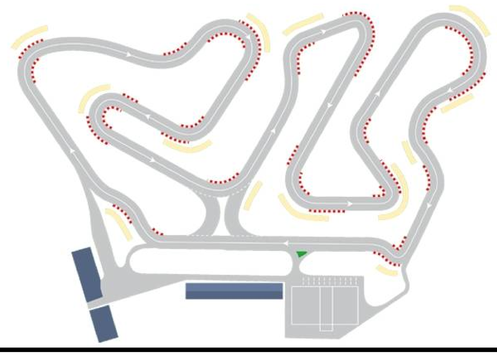

ANIM'AF 3 ROTAX J

Récapitulatif

Historique des temps

Kart	Pilote	1	2	3	4	5	6	7	8	9	10	Moy.
50	NICOLAS HONECKEI	1:18.802	1:18.041	1:17.549	1:17.614	1:17.512	1:17.685	**1:17.096**	1:17.796	1:17.977	1:17.290	1:17.713
		1:17.486										
52	CHRISTIAN FORGNC	1:18.704	1:18.063	1:18.067	1:17.714	1:17.470	1:17.831	1:17.980	1:17.809	**1:17.174**	1:18.067	1:17.853
		1:17.508										
54	TOM M	1:18.525	1:18.064	1:17.697	**1:17.627**	1:17.971	1:18.249	1:17.921	1:19.384	1:19.094	1:18.773	1:18.429
		1:19.415										
55	ERIC AMENGUAL	1:19.544	1:19.625	1:21.233	1:21.241	1:19.739	1:19.654	1:19.026	1:19.958	1:20.242	1:19.686	1:19.896
		1:18.912										
61	JULIEN BARBIER	1:19.678	1:20.262	1:18.576	1:26.160	1:20.111	1:18.454	1:18.458	1:19.128	**1:17.891**	1:18.451	1:19.698
		1:19.518										
63	THOMAS GOULEY	1:19.867	1:18.787	1:19.481	1:23.528	1:19.135	1:19.296	1:19.779	1:19.795	1:18.107	**1:17.726**	1:19.613
		1:20.246										
64	MATTHIEU BAUDOUI	1:18.304	1:17.791	1:18.243	1:18.440	1:18.464	1:19.200	1:19.847	1:18.982	1:18.971	**1:17.492**	1:18.681
		1:19.759										
60	THOMAS PIWOWARC	1:18.579	1:18.082	1:17.472	1:18.041	1:17.312	1:18.233	1:20.519	1:19.411	1:18.846	**1:17.302**	1:18.498
		1:19.691										
53	PHILIPPE ZBIK	1:21.603	1:19.666	1:34.145	1:19.992	**1:18.843**	1:18.905	1:20.099	1:20.775	1:19.825	1:19.041	1:21.069
		1:18.867										
58	ELODIE LETELLIER	1:19.884	1:19.888	1:19.595	1:26.698	1:20.951	1:20.816	1:20.962	1:20.925	1:19.927	1:19.577	1:20.705
		1:18.537										
57	FRED BASNEVILLE	1:19.540	1:20.264	1:19.123	1:40.452	1:19.637	1:19.935	**1:18.987**	1:19.794	1:19.731	1:19.370	1:21.468
		1:19.316										
56	LUC BARNOUIN	1:20.560	1:19.883	**1:19.219**	1:39.901	1:19.615	1:20.199	1:19.352	1:19.997	1:20.386	1:19.766	1:21.660
		1:19.385										
66	AURELIEN CAPRON	1:21.307	**1:19.396**	1:21.062	1:21.811	1:23.028	1:28.171	1:20.561	1:21.475	1:20.350	1:21.278	1:23.542
		1:40.532										
62	BENJAMIN PETIT	1:20.867	1:18.650	1:19.193	1:22.411	1:17.594	1:17.177	1:17.139	1:17.116	2:13.741	1:17.905	1:23.535
		1:17.097										

www.capkarting.com 02 54 81 39 02